

# TYPE A1-G\*

45 sq m / 484 sq ft

**BLK 80\*** #01-06\*

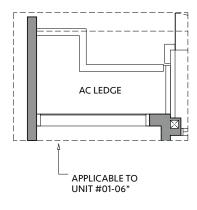
# **TYPE A1-G**

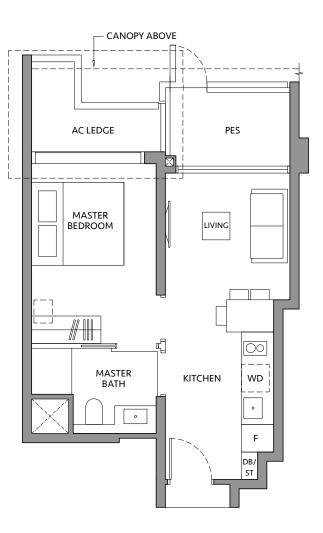
45 sq m / 484 sq ft

# BLK 82

#01-11









\*Mirror ima

Area includes air-con (A/C) ledge, private enclosed space (PES), balcony and strata void area where applicable. Some units are mirror images of the apartment plans shown in the brochure. Please refer to the key plan for orientation. The plans are subject to change as may be approved by relevant authorities. All floor plans are approximate measurements only and are subject to government re-survey. The PES and balcony shall not be enclosed unless with the approved balcony screen.





ВІ

YUAN CHING ROAD



# TYPE A2-G\*

50 sq m / 538 sq ft

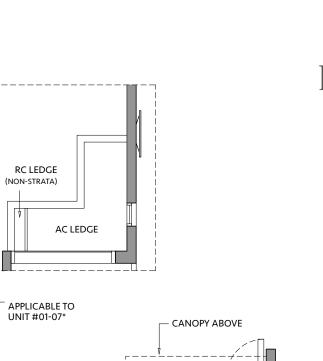
#### **BLK 80\***

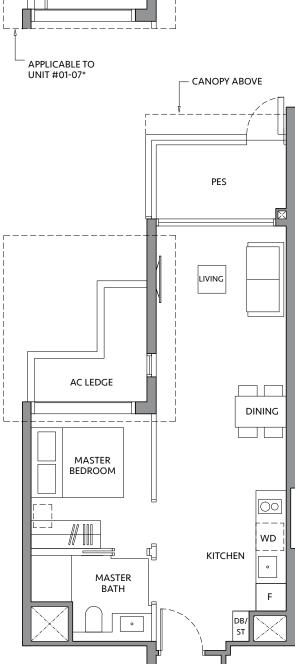
# **TYPE A2-G**

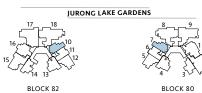
50 sq m / 538 sq ft

#### **BLK 82**

#01-10







KEY PLAN IS NOT DRAWN TO SCALE

**TYPE AS1-G** 

49 sq m / 527 sq ft

#01-03

# **TYPE AS1**

49 sq m / 527 sq ft

#### **BLK 80**

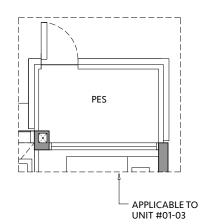
#02-03 to #18-03

# **TYPE AS1-R**

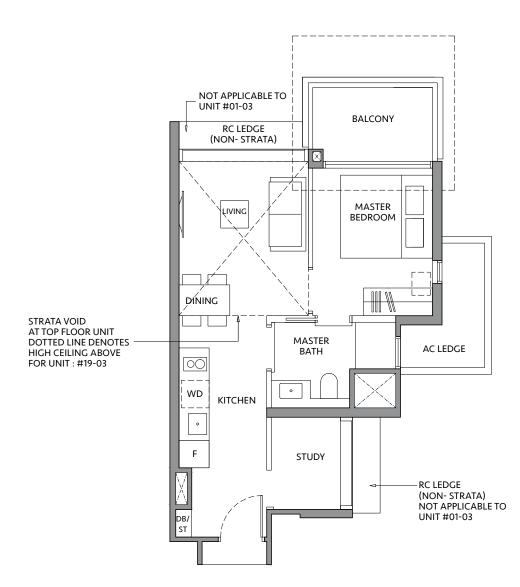
59 sq m / 635 sq ft **INCLUDING STRATA** VOID AREA OF 9 sq m / 97 sq ft ABOVE LIVING AND DINING

### **BLK 80**

#19-03

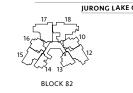








Area includes air-con (A/C) ledge, private enclosed space (PES), balcony and strata void area where applicable. Some units are mirror images of the apartment plans shown in the brochure. Please refer to the key plan for orientation. The plans are subject to change as may be approved by relevant authorities. All floor plans are approximate measurements only and are subject to government re-survey. The PES and balcony shall not be enclosed unless with the approved balcony screen.









# **TYPE B1C-G**

55 sq m / 592 sq ft

#### **BLK 82**

#01-14

# **TYPE B1C**

55 sq m / 592 sq ft

#### **BLK 82**

#02-14 to #18-14

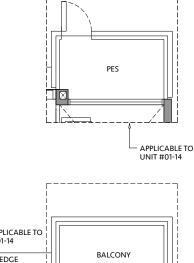
### **TYPE B1C-R**

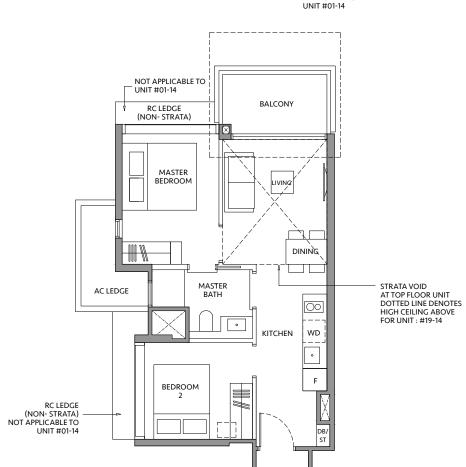
65 sa m / 700 sa ft **INCLUDING STRATA** VOID AREA OF 9 sq m / 97 sq ft ABOVE LIVING AND DINING

# **BLK 82**

#19-14







# TYPE B2C+-G\*

63 sq m / 678 sq ft BLK 80\*

# **TYPE B2C\*-G**

63 sq m / 678 sq ft **BLK 82** #01-13

# TYPE B2C\*\*

63 sq m / 678 sq ft

#### **BLK 80\***

#02-04\* to #18-04\*

### TYPE B2C+

63 sq m / 678 sq ft

#### **BLK 82**

#02-13 to #18-13

# TYPE B2C+-R\*

74 sq m / 797 sq ft **INCLUDING STRATA** VOID AREA OF 10 sq m / 108 sq ft ABOVE LIVING AND DINING

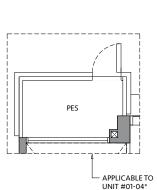
#### **BLK 80\*** #19-04\*

# TYPE B2C+-R

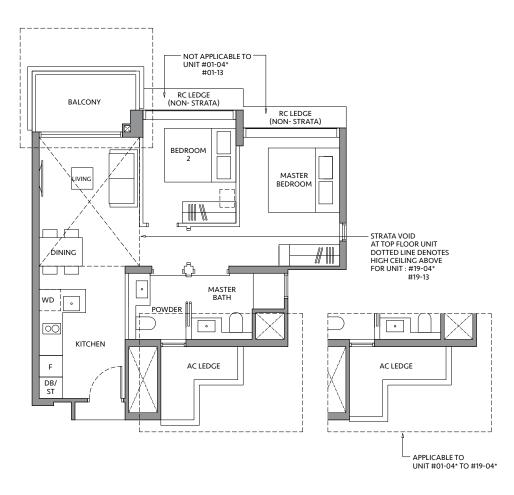
74 sq m / 797 sq ft **INCLUDING STRATA** VOID AREA OF 10 sq m / 108 sq ft ABOVE LIVING AND DINING

### **BLK 82**

#19-13







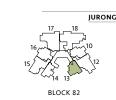


















# TYPE B3P\*

68 sq m / 732 sq ft

#### **BLK 80\***

#02-07\* to #18-07\*

#### **TYPE B3P**

68 sq m / 732 sq ft

#### **BLK 82**

#02-10 to #18-10

# **TYPE B3P-R\***

83 sq m / 893 sq ft **INCLUDING STRATA** VOID AREA OF 14 sq m / 151 sq ft ABOVE LIVING AND DINING

#### **BLK 80\***

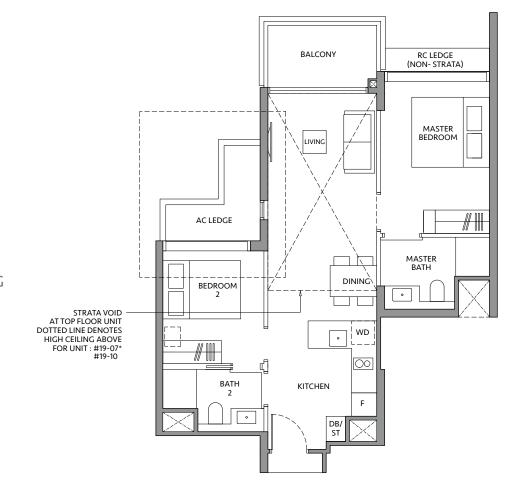
#19-07\*

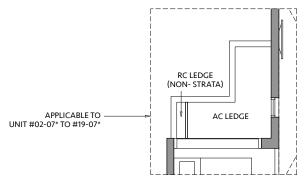
# **TYPE B3P-R**

83 sq m / 893 sq ft INCLUDING STRATA VOID AREA OF 14 sq m / 151 sq ft ABOVE LIVING AND DINING

#### **BLK 82**

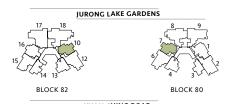
#19-10







Area includes air-con (A/C) ledge, private enclosed space (PES), balcony and strata void area where applicable. Some units are mirror images of the apartment plans shown in the brochure. Please refer to the key plan for orientation. The plans are subject to change as may be approved by relevant authorities. All floor plans are approximate measurements only and are subject to government re-survey. The PES and balcony shall not be enclosed unless with the approved balcony screen.



KEY PLAN IS NOT DRAWN TO SCALE

**BED** 

ROOM

(PREMIUM)

# TYPE B4P-G\*

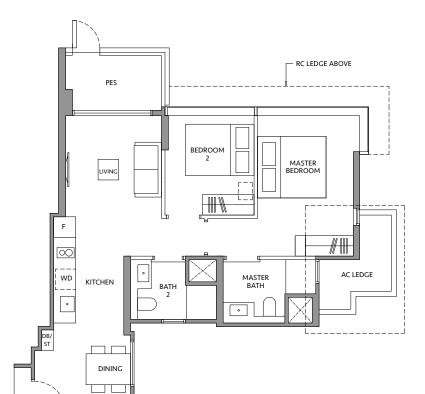
71 sq m / 764 sq ft

# **BLK 80\***

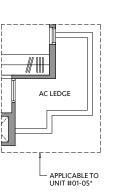
#### **TYPE B4P-G**

71 sq m / 764 sq ft

#### **BLK 82** #01-12

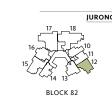








Area includes air-con (A/C) ledge, private enclosed space (PES), balcony and strata void area where applicable. Some units are mirror images of the apartment plans shown in the brochure. Please refer to the key plan for orientation. The plans are subject to change as may be approved by relevant authorities. All floor plans are approximate measurements only and are subject to government re-survey. The PES and balcony shall not be enclosed unless with the approved balcony screen.







# **TYPE BS1-G**

72 sq m / 775 sq ft

#### **BLK 82**

#01-16

# **TYPE BS1**

72 sq m / 775 sq ft

#### **BLK 82**

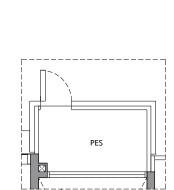
#02-16 to #18-16

# **TYPE BS1-R**

87 sq m / 936 sq ft **INCLUDING STRATA VOID** AREA OF 14 sq m / 151 sq ft ABOVE LIVING AND DINING

#### **BLK 82**

#19-16

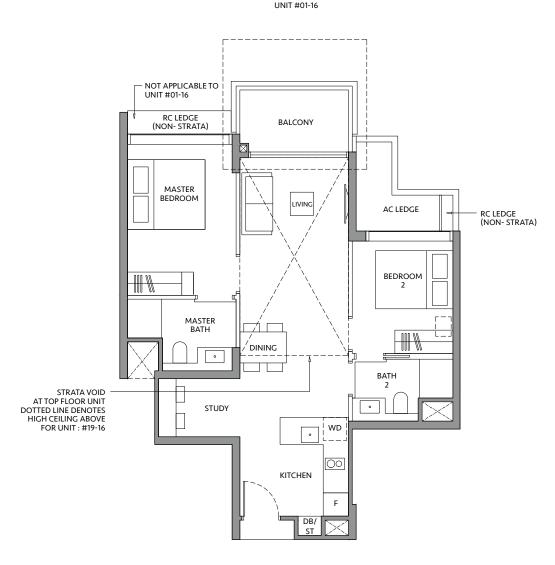


— APPLICABLE TO

\_ BED

**ROOM** 

+ STUDY







KEY PLAN IS NOT DRAWN TO SCALE

# TYPE C1-G

86 sq m / 926 sq ft

#### **BLK 80**

#01-01

# TYPE C1

86 sq m / 926 sq ft

#### **BLK 80**

#02-01 to #18-01

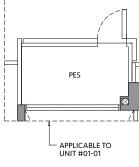
# **TYPE C1-R**

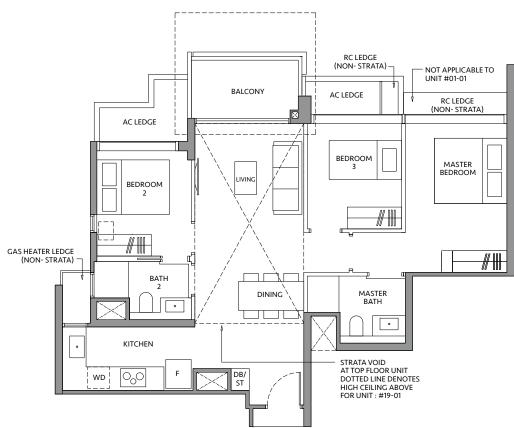
103 sq m / 1,109 sq ft **INCLUDING STRATA** VOID AREA OF 16 sq m / 172 sq ft ABOVE LIVING AND DINING

#### **BLK 80**

#19-01





















# **TYPE C2-G**

94 sq m / 1,012 sq ft

#### **BLK 82**

#01-15

# TYPE C2

94 sq m / 1,012 sq ft

#### **BLK 82**

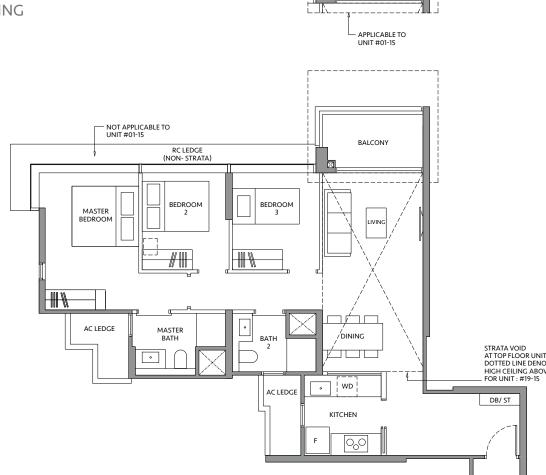
#02-15 to #18-15

# **TYPE C2-R**

113 sq m / 1,216 sq ft INCLUDING STRATA VOID AREA OF 18 sq m / 194 sq ft ABOVE LIVING AND DINING

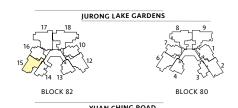
#### **BLK 82**

#19-15









KEY PLAN IS NOT DRAWN TO SCALE

102 sq m / 1,098 sq ft

#### **BLK 80\***

#02-06\* to #18-06\*

**TYPE CS1\*** 

# **TYPE CS1**

102 sq m / 1,098 sq ft

#### **BLK 82**

#02-12 to #18-12

# TYPE CS1-R\*

122 sq m / 1,313 sq ft INCLUDING STRATA VOID AREA OF 19 sq m / 205 sq ft ABOVE LIVING AND DINING

#### **BLK 80\***

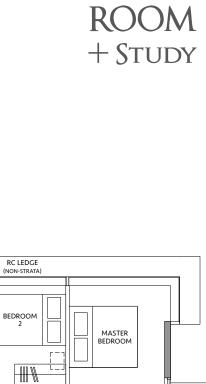
#19-06\*

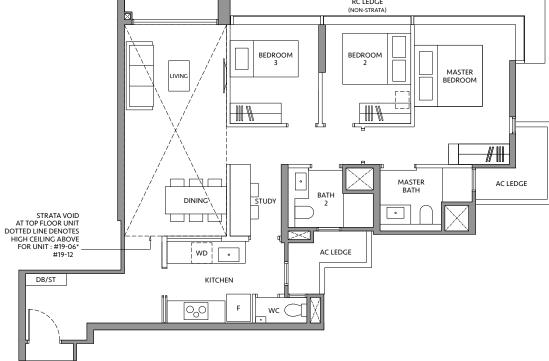
# **TYPE CS1-R**

122 sq m / 1,313 sq ft INCLUDING STRATA VOID AREA OF 19 sq m / 205 sq ft ABOVE LIVING AND DINING

# **BLK 82**

#19-12



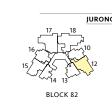


BALCONY



\*Mirror image


Area includes air-con (A/C) ledge, private enclosed space (PES), balcony and strata void area where applicable. Some units are mirror images of the apartment plans shown in the brochure. Please refer to the key plan for orientation. The plans are subject to change as may be approved by relevant authorities. All floor plans are approximate measurements only and are subject to government re-survey. The PES and balcony shall not be enclosed unless with the approved balcony screen.





4 BLOC





# **TYPE CS2-G**

103 sq m / 1,109 sq ft

# **BLK 80** #01-02

# **TYPE CS2**

103 sq m / 1,109 sq ft

# **BLK 80**

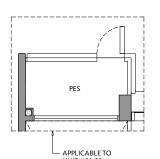
#02-02 to #18-02

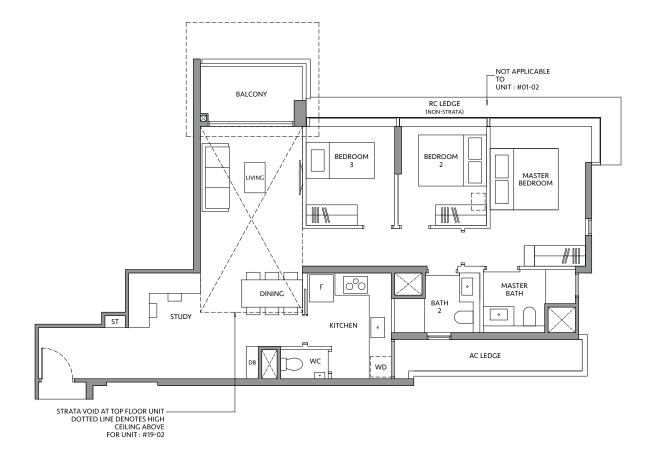
# **TYPE CS2-R**

120 sq m / 1,292 sq ft NCLUDING STRATA VOID AREA OF 16 sq m / 172 sq ft ABOVE LIVING AND DINING

# **BLK 80**

#19-02













ROOM + STUDY

KEY PLAN IS NOT DRAWN TO SCALE



Area includes air-con (A/C) ledge, private enclosed space (PES), balcony and strata void area where applicable. Some units are mirror images of the apartment plans shown in the brochure. Please refer to the key plan for orientation. The plans are subject to change as may be approved by relevant authorities. All floor plans are approximate measurements only and are subject to government re-survey. The PES and balcony shall not be enclosed unless with the approved balcony screen.

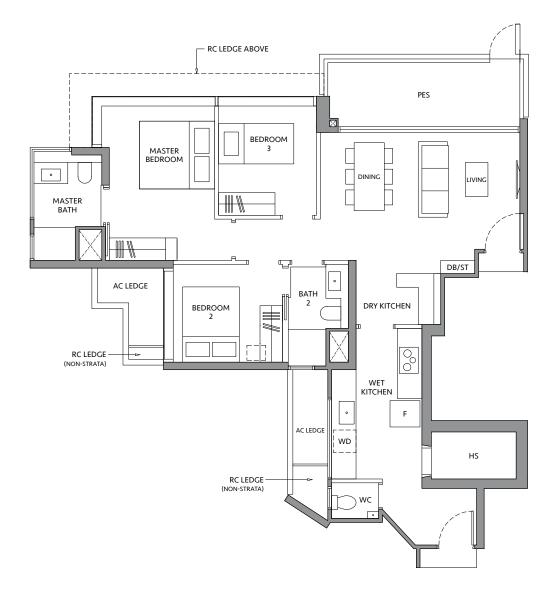


# TYPE C3-G

105 sq m / 1,130 sq ft

**BLK 80** #01-08







Area includes air-con (A/C) ledge, private enclosed space (PES), balcony and strata void area where applicable. Some units are mirror images of the apartment plans shown in the brochure. Please refer to the key plan for orientation. The plans are subject to change as may be approved by relevant authorities. All floor plans are approximate measurements only and are subject to government re-survey. The PES and balcony shall not be enclosed unless with the approved balcony screen.



KEY PLAN IS NOT DRAWN TO SCALE

# **TYPE CS3P-G**

112 sq m / 1,206 sq ft

## **BLK 80**

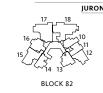
#01-09







Area includes air-con (A/C) ledge, private enclosed space (PES), balcony and strata void area where applicable. Some units are mirror images of the apartment plans shown in the brochure. Please refer to the key plan for orientation. The plans are subject to change as may be approved by relevant authorities. All floor plans are approximate measurements only and are subject to government re-survey. The PES and balcony shall not be enclosed unless with the approved balcony screen.







# **TYPE CS3P**

115 sq m / 1,238 sq ft

#### **BLK 80**

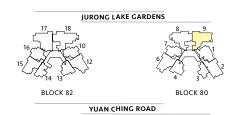
#02-09 to #18-09







Area includes air-con (A/C) ledge, private enclosed space (PES), balcony and strata void area where applicable. Some units are mirror images of the apartment plans shown in the brochure. Please refer to the key plan for orientation. The plans are subject to change as may be approved by relevant authorities. All floor plans are approximate measurements only and are subject to government re-survey. The PES and balcony shall not be enclosed unless with the approved balcony screen.



KEY PLAN IS NOT DRAWN TO SCALE

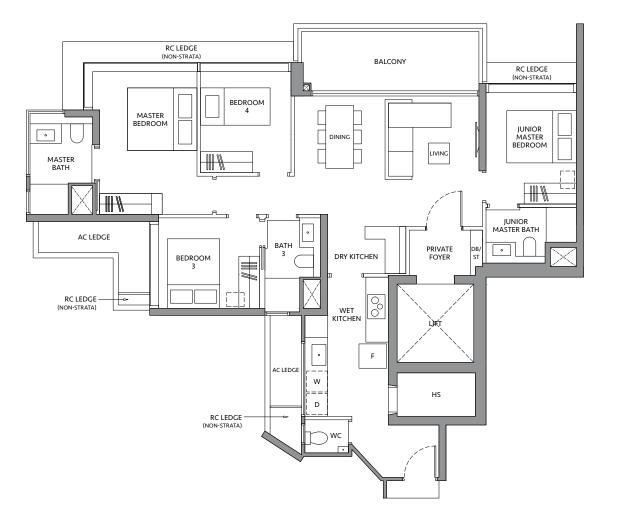
TYPE D1

124 sq m / 1,335 sq ft

**BLK 80** 

#02-08 to #18-08







Area includes air-con (A/C) ledge, private enclosed space (PES), balcony and strata void area where applicable. Some units are mirror images of the apartment plans shown in the brochure. Please refer to the key plan for orientation. The plans are subject to change as may be approved by relevant authorities. All floor plans are approximate measurements only and are subject to government re-survey. The PES and balcony shall not be enclosed unless with the approved balcony screen.





YUAN CHING ROAD KEY PLAN IS NOT DRAWN TO SCALE



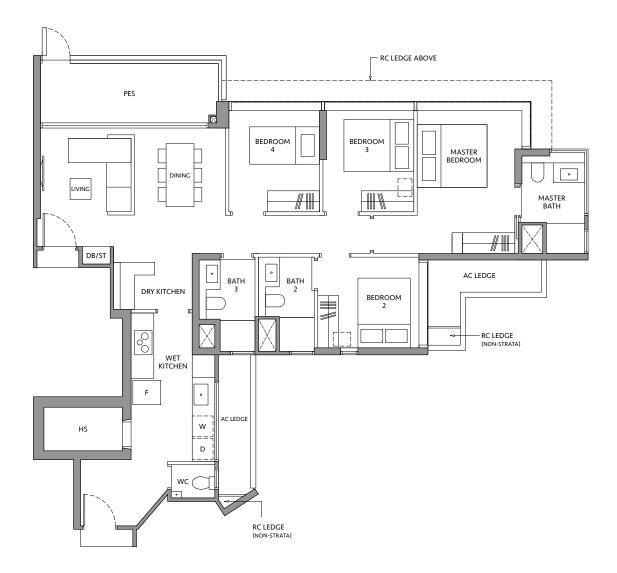


# **TYPE D2-G**

124 sq m / 1,335 sq ft

**BLK 82** 





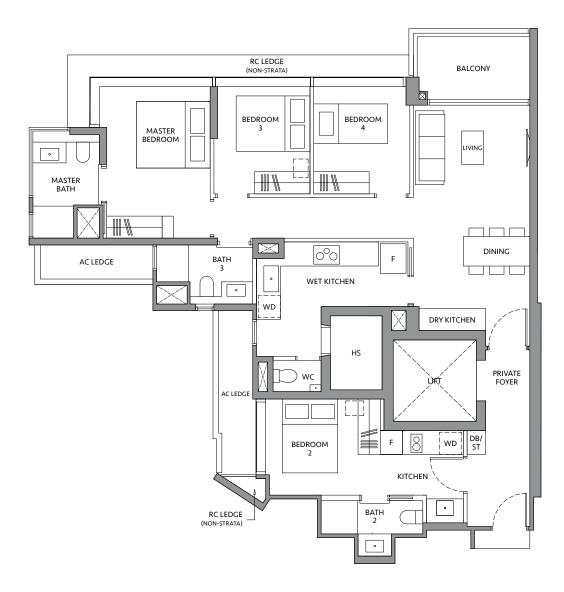
# **TYPE D3DK**

126 sq m / 1,356 sq ft

#### **BLK 82**

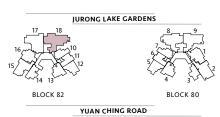
#02-17 to #18-17





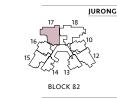


Area includes air-con (A/C) ledge, private enclosed space (PES), balcony and strata void area where applicable. Some units are mirror images of the apartment plans shown in the brochure. Please refer to the key plan for orientation. The plans are subject to change as may be approved by relevant authorities. All floor plans are approximate measurements only and are subject to government re-survey. The PES and balcony shall not be enclosed unless with the approved balcony screen.





Area includes air-con (A/C) ledge, private enclosed space (PES), balcony and strata void area where applicable. Some units are mirror images of the apartment plans shown in the brochure. Please refer to the key plan for orientation. The plans are subject to change as may be approved by relevant authorities. All floor plans are approximate measurements only and are subject to government re-survey. The PES and balcony shall not be enclosed unless with the approved balcony screen.







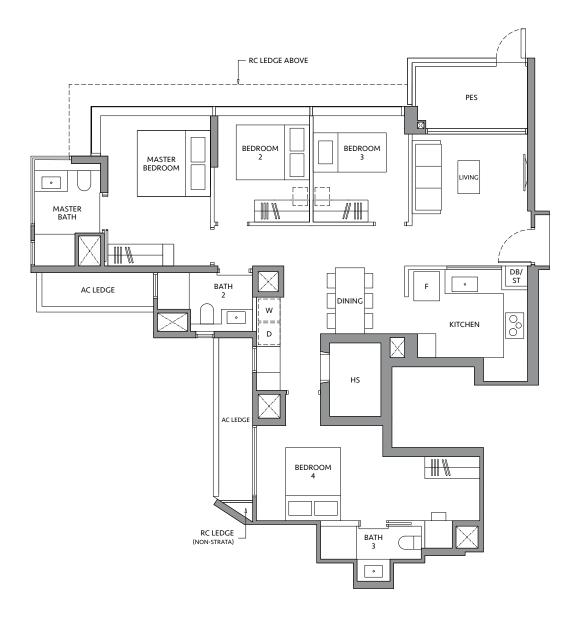
# **TYPE D4-G**

118 sq m / 1,270 sq ft

**BLK 82** 

#01-17





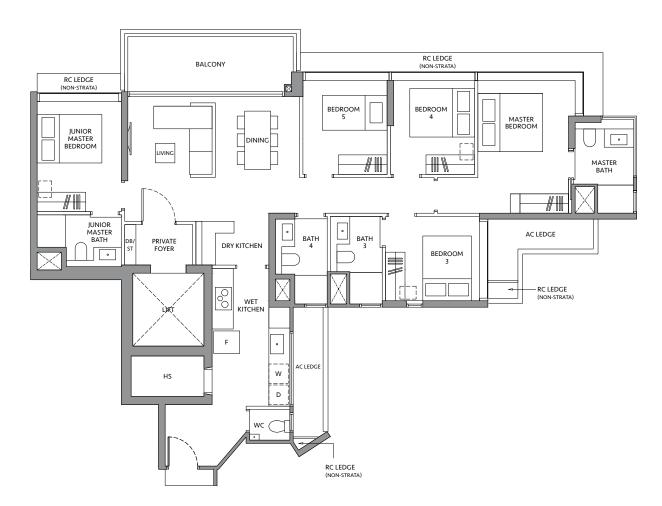


144 sq m / 1,550 sq ft

**BLK 82** 

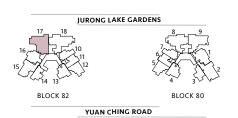
#02-18 to #18-18







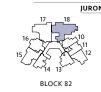
Area includes air-con (A/C) ledge, private enclosed space (PES), balcony and strata void area where applicable. Some units are mirror images of the apartment plans shown in the brochure. Please refer to the key plan for orientation. The plans are subject to change as may be approved by relevant authorities. All floor plans are approximate measurements only and are subject to government re-survey. The PES and balcony shall not be enclosed unless with the approved balcony screen.



KEY PLAN IS NOT DRAWN TO SCALE



Area includes air-con (A/C) ledge, private enclosed space (PES), balcony and strata void area where applicable. Some units are mirror images of the apartment plans shown in the brochure. Please refer to the key plan for orientation. The plans are subject to change as may be approved by relevant authorities. All floor plans are approximate measurements only and are subject to government re-survey. The PES and balcony shall not be enclosed unless with the approved balcony screen.













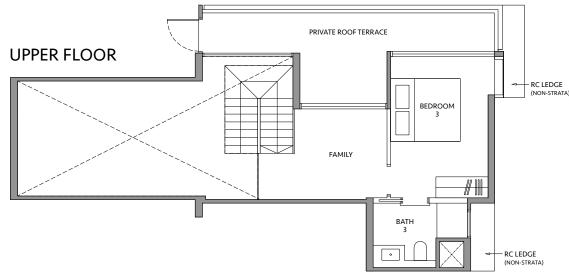


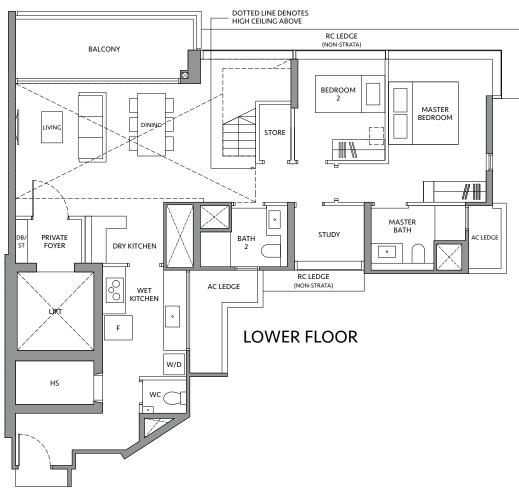
# **TYPE CS3P-PH**

186 sq m / 2,002 sq ft INCLUDING STRATA VOID AREA OF 27 sq m / 291 sq ft ABOVE LIVING, DINING AND STAIRCASE

# **BLK 80** #19-09

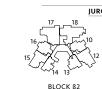








Area includes air-con (A/C) ledge, private enclosed space (PES), balcony and strata void area where applicable. Some units are mirror images of the apartment plans shown in the brochure. Please refer to the key plan for orientation. The plans are subject to change as may be approved by relevant authorities. All floor plans are approximate measurements only and are subject to government re-survey. The PES and balcony shall not be enclosed unless with the approved balcony screen.





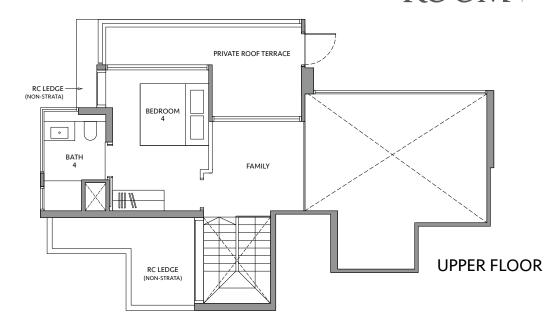


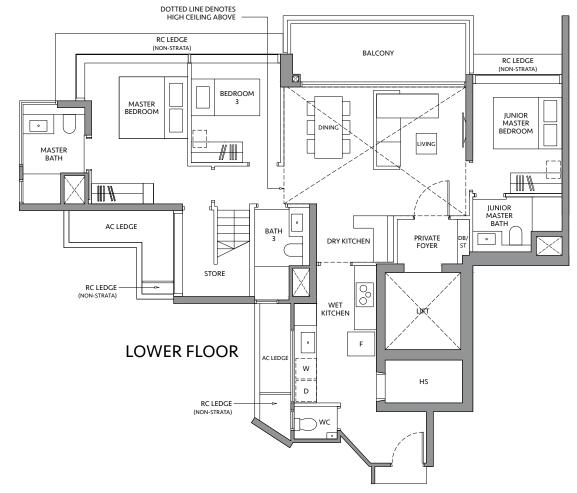
# **TYPE D1-PH**

189 sq m / 2,034 sq ft INCLUDING STRATA VOID AREA OF 28 sq m / 301 sq ft ABOVE LIVING, DINING AND STAIRCASE

# **BLK 80**

#19-08







shall not be enclosed unless with the approved balcony screen.



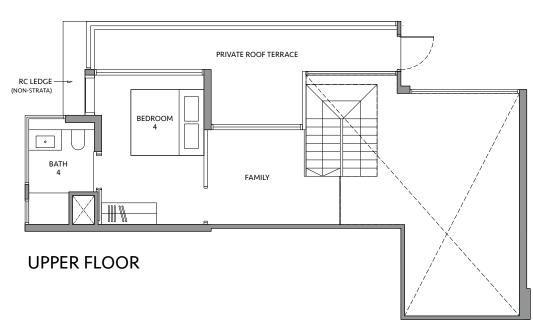


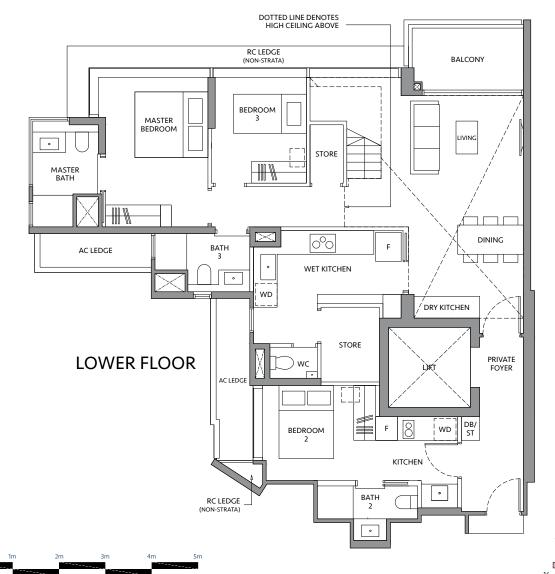
YUAN CHING ROAD KEY PLAN IS NOT DRAWN TO SCALE

# **TYPE D3DK-PH**

200 sq m / 2,153 sq ft **INCLUDING STRATA VOID** AREA OF 29 sq m / 312 sq ft ABOVE LIVING, DINING AND STAIRCASE

#### **BLK 82** #19-17





Area includes air-con (A/C) ledge, private enclosed space (PES), balcony and strata void area where applicable. Some units are mirror images of the apartment plans shown in the brochure. Please refer to the key plan for orientation. The plans are subject to change as may be approved by relevant authorities. All floor plans are approximate measurements only and are subject to government re-survey. The PES and balcony shall not be enclosed unless with the approved balcony screen.

ROOM DUAL KEY





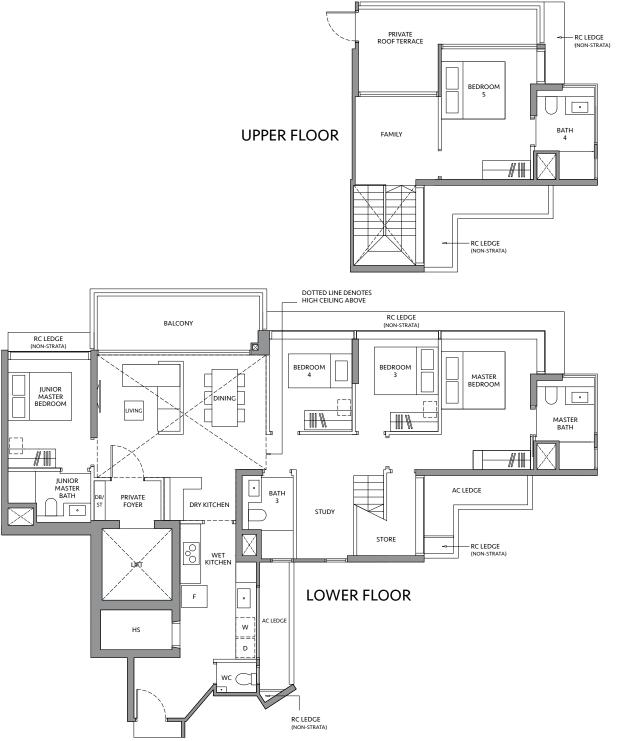
# **TYPE ES1-PH**

210 sq m / 2,260 sq ft INCLUDING STRATA VOID AREA OF 29 sq m / 312 sq ft ABOVE LIVING, DINING AND STAIRCASE

# **BLK 82**

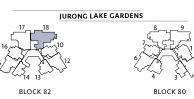
#19-18







Area includes air-con (A/C) ledge, private enclosed space (PES), balcony and strata void area where applicable. Some units are mirror images of the apartment plans shown in the brochure. Please refer to the key plan for orientation. The plans are subject to change as may be approved by relevant authorities. All floor plans are approximate measurements only and are subject to government re-survey. The PES and balcony shall not be enclosed unless with the approved balcony screen.



YUAN CHING ROAD

KEY PLAN IS NOT DRAWN TO SCALE

